

Order of same-day concurrent training influences some indices of power development, but not strength, lean mass, or aerobic fitness in healthy, moderately-active men after 9 weeks of training

This is the Published version of the following publication

Lee, Matthew, Ballantyne, JK, Chagolla, J, Hopkins, William, Fyfe, JJ, Phillips, SM, Bishop, David and Bartlett, Jonathan D (2020) Order of same-day concurrent training influences some indices of power development, but not strength, lean mass, or aerobic fitness in healthy, moderately-active men after 9 weeks of training. PLoS ONE, 15 (5). ISSN 1932-6203

The publisher's official version can be found at https://journals.plos.org/plosone/article?id=10.1371/journal.pone.0233134 Note that access to this version may require subscription.

Downloaded from VU Research Repository https://vuir.vu.edu.au/40816/



# 

**Citation:** Lee MJ-C, Ballantyne JK, Chagolla J, Hopkins WG, Fyfe JJ, Phillips SM, et al. (2020) Order of same-day concurrent training influences some indices of power development, but not strength, lean mass, or aerobic fitness in healthy, moderately-active men after 9 weeks of training. PLoS ONE 15(5): e0233134. https://doi.org/ 10.1371/journal.pone.0233134

**Editor:** Daniel Boullosa, Universidade Federal de Mato Grosso do Sul, BRAZIL

Received: January 7, 2020

Accepted: April 28, 2020

**Published:** May 14, 2020

**Copyright:** © 2020 Lee et al. This is an open access article distributed under the terms of the <u>Creative</u> Commons Attribution License, which permits unrestricted use, distribution, and reproduction in any medium, provided the original author and source are credited.

Data Availability Statement: The data underlying this study have been uploaded to the Open Science Framework and are accessible using the following link: https://osf.io/4a9js/.

**Funding:** Funding was provided by the Graduate Research Office (HDR Student Research budget) at Victoria University. The funder had no role in study design, data collection and analysis, decision to publish, or preparation of the manuscript. **RESEARCH ARTICLE** 

Order of same-day concurrent training influences some indices of power development, but not strength, lean mass, or aerobic fitness in healthy, moderately-active men after 9 weeks of training

Matthew J. -C. Lee<sup>1\*</sup>, James K. Ballantyne<sup>1</sup>, Javier Chagolla<sup>1</sup>, William G. Hopkins<sup>1</sup>, Jackson J. Fyfe<sup>2</sup>, Stuart M. Phillips<sup>3</sup>, David J. Bishop<sup>1,4</sup>, Jonathan D. Bartlett<sup>1</sup>

1 Institute for Health and Sport, Victoria University, Melbourne, Australia, 2 Centre for Sport Research, School of Exercise and Nutrition Sciences, Deakin University, Australia, 3 Department of Kinesiology, McMaster University, Hamilton, Ontario, Canada, 4 School of Medicine & Health Sciences, Edith Cowan University, Joonalup, Australia

\* matthew.lee@vu.edu.au

# Abstract

# Background

The importance of concurrent exercise order for improving endurance and resistance adaptations remains unclear, particularly when sessions are performed a few hours apart. We investigated the effects of concurrent training (in alternate orders, separated by ~3 hours) on endurance and resistance training adaptations, compared to resistance-only training.

# Materials and methods

Twenty-nine healthy, moderately-active men (*mean* ± *SD*; *age* 24.5 ± 4.7 y; *body mass* 74.9 ± 10.8 kg; *height* 179.7 ± 6.5 cm) performed either resistance-only training (*RT*, *n* = 9), or same-day concurrent training whereby high-intensity interval training was performed either 3 hours before (*HIIT+RT*, *n* = 10) or after resistance training (*RT+HIIT*, *n* = 10), for 3 d·wk<sup>-1</sup> over 9 weeks. Training-induced changes in leg press 1-repetition maximal (1-RM) strength, countermovement jump (CMJ) performance, body composition, peak oxygen uptake ( $\dot{V}O_{2peak}$ ), aerobic power ( $\dot{W}_{peak}$ ), and lactate threshold ( $\dot{W}_{LT}$ ) were assessed before, and after both 5 and 9 weeks of training.

# Results

After 9 weeks, all training groups increased leg press 1-RM (~24–28%) and total lean mass (~3-4%), with no clear differences between groups. Both concurrent groups elicited similar small-to-moderate improvements in all markers of aerobic fitness ( $\dot{V}O_{2peak} \sim 8-9\%$ ;  $\dot{W}_{LT} \sim 16-20\%$ ;  $\dot{W}_{peak} \sim 14-15\%$ ). RT improved CMJ displacement (*mean* ± *SD*, 5.3 ± 6.3%), velocity (2.2 ± 2.7%), force (*absolute*: 10.1 ± 10.1%), and power (*absolute*: 9.8 ± 7.6%; *relative*: 6.0 ±

**Competing interests:** The authors have declared that no competing interests exist.

Abbreviations:  $\dot{\mathrm{VO}}_{\mathrm{2peak}}$  , peak rate of oxygen uptake;  $\dot{W}_{_{\rm LT}}$  , power at the lactate threshold; W<sub>peak</sub>, peak aerobic power; 1-RM-1, repetition maximum: AU. arbitrary units: BASE. baseline trial: CMJ, countermovement jump; d<sup>·</sup>wk<sup>-1</sup>, days per week; DXA, dual-energy x-ray absorptiometry; ES, standardised effect size; FAM, familiarisation trial;  $g kg_{BM}^{-1}$ , grams per kilogram of body mass; GXT, graded exercise test; HIIT+RT, high-intensity interval training before resistance training group; HIIT, high-intensity interval training; kcal kg<sub>BM</sub> d<sup>-1</sup>, kilocalorie per kilogram per day; kJ, kilojoule; L<sup>-</sup>min<sup>-1</sup>, litres per minute; m s<sup>-1</sup>, metres per second; MID, mid-training trial; mL kg min<sup>-1</sup>, millilitres per kilogram of body mass per minute; N kg<sub>BM</sub><sup>-1</sup>, newtons per kilogram of body mass; N, newton; POST, post-training trial; RIR, repetitions in reserve; RM, repetition maximum; RPE, rating of perceived exertion; RPM, revolutions per minute; RT+HIIT, resistance before high-intensity interval training group; RT, resistance-only training group; SD. standard deviation: sRPE. session rating of perceived exertion; VB, verification bout; W kg<sub>BM</sub><sup>-1</sup>, watts per kilogram of body mass; W, watt.

6.6%). HIIT+RT elicited comparable improvements in CMJ velocity only  $(2.2 \pm 2.7\%)$ . Compared to RT, RT+HIIT attenuated CMJ displacement (*mean difference*  $\pm$  90%Cl, -5.1  $\pm$  4.3%), force (*absolute*: -8.2  $\pm$  7.1%) and power (*absolute*: -6.0  $\pm$  4.7%). Only RT+HIIT reduced absolute fat mass (*mean*  $\pm$  SD, -11.0  $\pm$  11.7%).

# Conclusions

In moderately-active males, concurrent training, regardless of the exercise order, presents a viable strategy to improve lower-body maximal strength and total lean mass comparably to resistance-only training, whilst also improving indices of aerobic fitness. However, improvements in CMJ displacement, force, and power were attenuated when RT was performed before HIIT, and as such, exercise order may be an important consideration when designing training programs in which the goal is to improve lower-body power.

# Introduction

Concurrent performance of endurance and resistance exercise within a periodised training program may benefit athletic performance, by concomitantly improving aerobic fitness, muscle strength, and power [1]. However, compared to resistance-only training, concurrent training may compromise strength, power, and/or hypertrophic adaptations, which is commonly referred to as the *"interference effect"* [1, 2]. Nonetheless, such interference is not consistently observed, as comparable improvements in muscle strength and hypertrophy have also been reported following concurrent versus resistance-only training [3–7]. The potential for, and the degree of, interference may relate to the chosen dependent variables and performance tests [8], as well as the manipulation of training variables (e.g., exercise order, between-mode recovery duration, exercise mode, frequency, intensity, volume [1, 9, 10]), and *'non-training'* variables (e.g., participant training status and nutrient availability [8, 11]).

Residual fatigue and substrate depletion can reduce the quality and performance of a subsequent training session [12]. Both endurance [13] and resistance exercise performance [14–16] can be impaired when preceded in the same session by the 'contrasting' exercise mode, compromising the work done, and potentially the adaptive training stimulus [17, 18]. In support of this, prioritising resistance exercise before endurance exercise sessions has been shown in some studies to induce superior lower-body strength, muscle function, and neuromuscular adaptations [19-21]. Conversely, performing endurance before resistance training may favour greater improvements in submaximal [22] and maximal aerobic capacity [23], and endurance performance [23, 24]. Thus, adaptations to same-session concurrent training may be orderdependent and dictated by the first exercise mode performed. This conclusion was broadly supported by two recent meta-analyses [25, 26], at least for maximal dynamic strength development. However, no order effect was evident for aerobic capacity, static strength, hypertrophy, and body fat percentage [26]. Of note, an important omission from many studies investigating the effect of concurrent exercise order is the absence of a resistance-only training group [19-22, 27-33], which prevents inferences being made about whether resistance training adaptations were compromised by the addition of endurance training per se, regardless of whether one exercise order induced superior adaptations.

Concurrent training studies often schedule sessions back-to-back (which may be sub-optimal for adaptations, despite the time-efficiency) [34-36], or on separate days (allowing longer

between-mode recovery) [36–39]. However, in many applied sport settings, concurrent sessions are separated by a few hours of recovery [40–43], which may minimise the potential antagonism between transient molecular-level responses that respectively promote endurance and resistance adaptations [44]. Despite such practices being used in the field, few studies to date have adopted such recovery durations. We previously demonstrated in recreationally-active men that 8 weeks of high-intensity interval training (HIIT) performed 10 min before resistance-only training interfered with improvements in lower-body strength and lean mass, as well as countermovement jump force and power [35]. Since HIIT is relevant to many athletic populations [45], the question remains whether the attenuated adaptations could be mitigated by altering the exercise order, and providing a recovery window that better mimics applied sport training program designs.

Thus, to address previous gaps in the literature, we compared adaptations to concurrent training in varying orders to resistance-only training. Specifically, we investigated the impact of concurrent training and exercise order on the development of strength, lean mass, power, as well as aerobic fitness, over nine weeks in healthy, moderately-active men. We also sought to employ a more ecologically-valid recovery period between concurrent sessions (3 hours), as is often utilised in the field. We hypothesised that compared to resistance-only training, concurrent training would attenuate the improvements in resistance training adaptations; however, performance of endurance or resistance exercise first would benefit that respective exercise mode-specific adaptation.

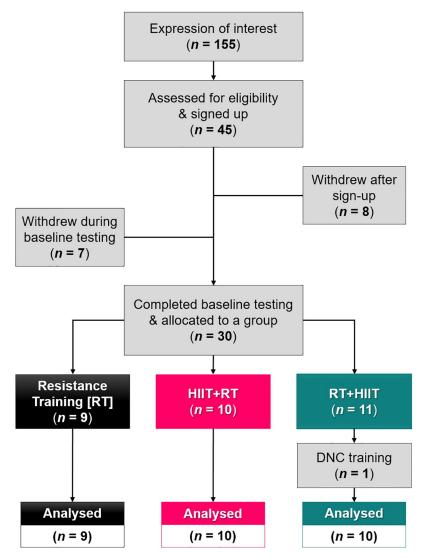
# Materials and methods

#### Participants

Twenty-nine healthy, moderately-active men completed this study (*mean*  $\pm$  *SD*; *age* 24.5  $\pm$  4.7 y; *body mass* 74.9  $\pm$  10.8 kg; *height* 179.7  $\pm$  6.5 cm; Fig 1). Participants were non-smokers, free from any pre-existing medical conditions and musculoskeletal injuries, were habitually exercising for  $\geq$  30 minutes, 2–3 d'wk<sup>-1</sup>, but not following a prescribed training program. During the initial consultation, participants were asked to self-report the intensity, frequency, duration, and types of physical activities habitually completed during the previous 3 months. Based on these self-reports, the participants were exercising ~3.1  $\pm$  1.3 sessions per week, ~64  $\pm$  21 min/session. Typical activities listed included "resistance exercise" (i.e., "gym"-based training, "weights"), "endurance exercises" ("running", "cycling", "swimming"), and various sports ("cricket", "Australian Rules football", "soccer", "basketball", "tennis", "volleyball"). Participants were given comprehensive, written and verbal information about the study before providing written consent. This research was performed in accordance with the Declaration of Helsinki, and all procedures were approved by the Victoria University Human Research Ethics Committee (HRE15-292).

#### **Experimental design overview**

Participants completed two familiarisation trials (*FAM1 & FAM2*) before baseline (*BASE*) assessments of leg press 1-repetition maximum strength (1-RM), countermovement jump (CMJ) performance, body composition, and aerobic fitness; these assessments were repeated after 5 (*MID*) and 9 (*POST*) weeks of training (Fig 2). Participants were ranked according to baseline levels of strength,  $\dot{VO}_{2peak}$ , and total lean mass (Table 1), and then allocated into one of three training groups: 1) *HIIT+RT*, high-intensity interval training before resistance training (*n* = 10); 2) *RT*+*HIIT*, resistance before high-intensity interval training (*n* = 10); or 3) *RT*, resistance training only (*n* = 9). Participants were allocated via minimisation to standardise



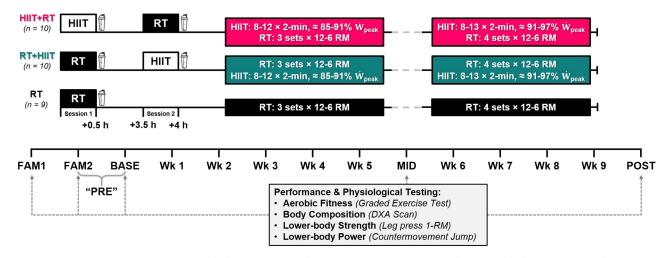
**Fig 1.** Flow chart depicting the recruitment process leading to the final training group sample sizes. Out of 155 initial expressions of interest, forty-five healthy, moderately-active men met the inclusion criteria and volunteered to participate in the study. During the preliminary testing phase, fifteen participants withdrew for various reasons (e.g. changes in availability, time commitment, and for personal reasons). Thirty participants completed the baseline testing and were allocated to one of the three training groups. During the training phase, one participant withdrew due to an injury sustained outside of the study. Therefore, twenty-nine participants completed the training study and were included in the final analyses. *HIIT* high-intensity internal training; *DNC* did not complete.

https://doi.org/10.1371/journal.pone.0233134.g001

baseline 1-RM strength, total lean mass, and aerobic fitness between groups. Effect size analysis revealed some small differences between groups at baseline (i.e., standardised effect size 0.2–0.6; Table 1); these were accounted for prior to analysis. Participants trained 3 d'wk<sup>-1</sup> for 9 weeks; the same-day concurrent sessions were separated by 3 hours of recovery (*mean*  $\pm$  *SD*, HIIT+RT 3.1  $\pm$  0.2 h; RT+HIIT 3.1  $\pm$  0.5 h).

#### Familiarisation & baseline testing

Each visit was separated by  $\geq$  24 hours of recovery. Test times were standardised for each participant and replicated on subsequent visits. Participants self-reported abstinence from



**Fig 2.** Schematic overview of the study. *HIIT* high-intensity interval training; *RT* resistance training only; *HIIT+RT* high-intensity interval training and resistance training group; *RT+HIIT* resistance and high-intensity interval training group;  $(0.25 \text{ gk}_{BM}^{-1})$ ; *DXA* dual-energy x-ray absorptiometry; *1-RM* one repetition maximum;  $W_{peak}$  peak aerobic power; *FAM* familiarisation trial; *BASE* baseline trial; "*PRE*" mean of FAM2 and BASE trials; *MID* mid-training trial; *POST* post-training trial.

https://doi.org/10.1371/journal.pone.0233134.g002

exercise, as well as alcohol and caffeine consumption, for at least 24 hours before all procedures. Reliability data, determined using the FAM2 and BASE trials, are provided for all performance tests in <u>S1 Appendix</u>.

#### Lower-body power & strength: CMJ & leg press 1-RM tests

Upon arrival, participants completed a standardised warm up (10 sub-maximal repetitions of leg press, glute bridges, and unloaded body-weight squats, respectively). The CMJ test was performed on a commercially-available force plate (400S, Fitness Technology, Adelaide, Australia). After completing three submaximal jumps (50%, 75%, and 90% effort), participants performed three maximal jumps, each separated by a 1-minute recovery [35]. Arm-swing was minimised by holding a light wooden pole (< 0.5 kg) across the shoulders. The raw force-time data (sampled at 600 Hz) was collected using Ballistic Measurement System software (Fitness Technology, Adelaide, Australia), then exported to and analysed in Microsoft Excel using a spreadsheet specifically-formulated for analysing CMJ data to derive peak displacement, velocity, force, and power [46]. For each variable, the average of the three maximal attempts was used for analysis.

During the same visit, after 5 minutes of passive rest, the 1-RM test was performed on a plate-loaded 45° incline leg press (Hammer Strength Linear, Schiller Park, IL, USA). The leg press sled weighed 53 kg, which was incorporated into the calculation of the total load lifted. Participants performed 3 warm-up sets (5×50%, 3×70%, and 1×90% of estimated 1-RM) before attempting  $\leq$ 5 single repetitions, until a successful 1-RM was determined. All sets were separated by a 2-minute rest. Failure was determined when the load could not be lifted through the required range, from full knee extension through 90° knee flexion; this was monitored by the investigators and confirmed using video footage. A 1-RM prediction table [47] and 10-point resistance exercise-specific RPE scale (Repetitions-in-Reserve, *RIR*, [48]) were used to aid load progression between attempts.

	RT-only $(n = 9)$	HIIT+RT $(n = 10)$	RT+HIIT $(n = 10)$
Lower-Body Maximal Strength			
Leg press 1-RM (kg)	$344 \pm 100$	329 ± 94	$327 \pm 90$
Relative 1-RM (kg <sup>·</sup> kg <sub>BM</sub> <sup>-1</sup> )	$4.5 \pm 0.9$	$4.4 \pm 0.9$	$4.4 \pm 0.9$
Countermovement Jump Performance			
Peak Displacement (cm)	36 ± 7.0	35 ± 4.2	36 ± 5.9
Peak Velocity (m <sup>·</sup> s <sup>-1</sup> )	$2.72 \pm 0.24$	$2.71 \pm 0.15$	2.75 ± 0.20
Peak Force (N)	959 ± 227 □△	$1037 \pm 256$	$1014 \pm 174$
Relative Peak Force ( $N k g_{BM}^{-1}$ )	13 ± 2.4 □△	$14 \pm 2.0$	$14 \pm 2.7$
Peak Power (W)	$3814\pm 689$	3783 ± 720	3786 ± 712
Relative Peak Power ( $W k g_{BM}^{-1}$ )	51 ± 9.5	51 ± 4.8	51 ± 7.9
Body Composition			
Total Lean Mass [ <i>LM</i> ] (kg)	54 ± 6.7	$53 \pm 8.1$ ° $^{\circ \bigtriangleup}$	$54 \pm 8.1$
Upper body LM (kg)	35 ± 4.0	$33 \pm 5.2 \circ \bigtriangleup$	35 ± 4.8
Lower body LM (kg)	19 ± 2.9	20 ± 3.1	20 ± 3.4
Fat Mass (kg)	14 ± 5.9	15 ± 6.8 $^{ riangle}$	13 ± 5.9
Aerobic Fitness			
Absolute $\dot{VO}_{2peak}$ (L min <sup>-1</sup> )	$3.33 \pm 0.76$	$3.36\pm0.62$	$3.24\pm0.54$
Relative $\dot{V}O_{2peak}$ (mL kg min <sup>-1</sup> )	$44 \pm 8.1$	$45 \pm 7.2$	$44 \pm 5.9$
Lactate Threshold $[\dot{W}_{LT}]$ (W)	157 ± 45	162 ± 38 $^{ riangle}$	$153 \pm 31$
Peak Aerobic Power $[\dot{W}_{peak}]$ (W)	$215 \pm 54$	217 ± 46 $^{ riangle}$	$205 \pm 41$
Habitual Dietary Intake			
Energy (kcal <sup>·</sup> kg <sup>BM.</sup> d <sup>-1</sup> )	33 ± 8 □△	36 ± 11	36 ± 9
Carbohydrate (g <sup>.</sup> kg <sup>BM.</sup> d <sup>-1</sup> )	3.2 ± 1.3 □△	$4.0 \pm 1.9$	3.6 ± 1.0
Protein (g <sup>·</sup> kg <sup>BM.</sup> d <sup>-1</sup> )	2.0 ± 0.7 □△	$1.9\pm0.6$ $^{ riangle}$	2.1 ± 0.6
Fat (g <sup>·</sup> kg <sup>BM</sup> .d <sup>-1</sup> )	$1.2\pm0.4$ $^{\Box\bigtriangleup}$	$1.5\pm0.4$ $^{ riangle}$	$1.4 \pm 0.4$

#### Table 1. Baseline characteristics of each training group. Data are mean $\pm$ SD.

osmall difference vs RT;

<sup>□</sup> small difference vs HIIT+RT;

<sup> $\triangle$ </sup> small difference vs RT+HIIT. (i.e., standardised effect size, ES = 0.20–0.60). Differences at baseline were accounted for in the subsequent statistical analyses.  $kg_{BM}$ <sup>-1</sup>, per kilogram of body mass

https://doi.org/10.1371/journal.pone.0233134.t001

# Aerobic fitness: Graded exercise test (GXT) and verification bout (VB)

During a separate visit, peak oxygen uptake ( $\dot{VO}_{2peak}$ ), lactate threshold ( $\dot{W}_{LT}$ ), and peak aerobic power ( $\dot{W}_{peak}$ ) were determined via a GXT and a supramaximal, constant-workload VB, both performed on an electromagnetically-braked cycle ergometer (Lode Excalibur Sport, Groningen, The Netherlands). The GXT protocol (described in [49]) involved multiple 4-minute stages of incremental workloads performed at 70 ± 10 RPM. Using a 20-gauge cannula, antecubital blood (~1 mL) was sampled at rest and during the last 15 seconds of each stage, and immediately analysed in duplicate for lactate concentration (YSI 2300 STAT Plus; YSI Inc., Yellow Springs, OH, USA).  $\dot{W}_{LT}$  was defined by the modified Dmax method using Lactate-E [50]. Heart rate (Polar FT1, Kempele, Finland) and rating of perceived exertion (RPE) [51] were recorded in the last 10 seconds of each stage. After a 5-minute recovery, participants performed the VB, at 105% of the GXT-derived  $\dot{W}_{peak}$ , maintaining a high cadence (90–100 RPM) until exhaustion. Consistent verbal encouragement was given throughout. Both the

GXT and VB were terminated volitionally by the participant, or when a cadence > 60 RPM could not be maintained. Expired gases were sampled automatically every 15 seconds throughout (Moxus Modular  $\dot{VO}_2$  System, AEI Technologies, Pittsburgh, PA, USA);  $\dot{VO}_{2peak}$  was averaged between the two highest consecutive 15-second values. Before each test, the gas analysers and flowmeter were calibrated against known concentrations and volumes, respectively [35].

#### Body composition: Dual-energy X-ray Absorptiometry (DXA)

Body composition was estimated via whole-body DXA (GE Lunar iDXA, GE Lunar Corp, Madison, WI, USA). Before each scan, the DXA was calibrated as per the manufacturer's guidelines. Each participant's scan was conducted and analysed by the same certified technician. Participants arrived after an overnight fast and bladder void, and having refrained from exercise 24 hours prior [52, 53]. DXA scans were analysed using the software-defined regions of interest (enCORE, version 16, GE Medical Systems, Madison, WI, USA). The measured regions included the left and right arms and legs, and the trunk; the head was excluded, as recommended by Kruger *et al.* [54]. Two scans were conducted at baseline, on separate days, to assess between-day reliability (S1 Appendix).

#### **Exercise training**

The training programs were modified from previously-published training programs from our laboratory [35]; full details are provided in <u>S2 Appendix</u>. Before every session, to monitor "readiness-to-train", participants reported their perceived levels of fatigue, sleep quality, general muscle soreness, stress, and mood, from 1 (worst) to 5 (best), with increments of 0.5 [55] (<u>S3 Appendix</u>). After each session, participants rated their perceived exertion (sRPE) using the CR1-10 scale [56] (<u>S3 Appendix</u>). Internal total load was calculated for each session by multiplying sRPE by the session duration; this is a valid and reliable method for monitoring internal training load for both aerobic and resistance training [57].

**Resistance training (RT).** The intensity and volume progressed from 3-4 sets of 12-6 repetitions, with 2 minutes of rest between sets. A warm-up set (5 reps at ~75% of the prescribed training load) was performed before the first 2 exercises. Excluding leg press (for which 1-RM was directly measured), all other exercises were prescribed according to the maximum number of repetitions possible for a given load (i.e., *n*-RM). Training loads were adjusted according to the prescribed changes in *n*-RM. A 1-RM prediction table [47], and participant feedback using the 10-point RIR scale [48] were used as accessory tools to aid load prescription (S3 Appendix).

High-intensity interval training (HIIT). On an electromagnetically-braked cycle ergometer (Velotron, Racer-Mate, Seattle, WA, USA) participants completed a standardised warmup (5 minutes at 75 W, ~70 RPM), followed by multiple 2-minute cycling intervals at 90-100 RPM, each separated by 1-minute recovery periods. Progressive overload was achieved by modifying the volume (8–13 intervals) and intensity (40–90% of the difference between  $\dot{W}_{LT}$ and  $\dot{W}_{peak}$ , corresponding to  $\approx$  85-97%  $\dot{W}_{peak}$ ) in each session. After the *MID* GXT, the intensity for the subsequent sessions in weeks 6 to 9 was adjusted using the updated  $\dot{W}_{LT}$  and  $\dot{W}_{peak}$  data.

#### Diet and exercise control

Participants were instructed to maintain their habitual physical activity levels throughout the study, which was regularly monitored via self-reported diaries. Any additional, non-prescribed exercise was documented using an online training diary, in which the session type, duration,

and sRPE were recorded. Habitual dietary intake was recorded at baseline using 3-day food diaries (including one weekend day), which were analysed using an online nutrition tracking application (https://cronometer.com/). Effect size analysis revealed trivial-to-small differences between groups for habitual energy and macronutrient intake (ranging from -0.06 to 0.55; Table 1). Whey protein isolate (0.25 g'kg<sub>BM</sub><sup>-1</sup>, BodyScience, QLD, Australia) was provided immediately after each session; this dose has been shown to be appropriate for maximising post-exercise muscle protein synthesis [58].

#### Statistical analyses

All variables (excluding the "readiness-to-train" data) were log-transformed before analysis [59]. To improve the precision of the estimate, the mean of the *FAM2* and *BASE* trials represented each participant's pre-training value (i.e., *PRE*; Fig 2). Change scores from *PRE* to *MID*, and *PRE* and *POST* training respectively were analysed using a mixed model (*Proc Mixed* in SAS Studio University Edition, v9.4, SAS Institute, Cary, NC). Fixed effects were the interaction of training group (*HIIT+RT*, *RT+HIIT*, *RT*) with time (*MID* and *POST-training*), plus the interaction of group with *PRE* values (linear numeric, to adjust for between-group differences from the combined pre-training mean of all participants). Random effects specified different residual variances (of the change scores) at *MID* and *POST* in each group, allowing for correlations between the *MID* and *POST* residuals within each group. The residual variances were back-transformed to give standard deviations of the change scores in percent units. "Readiness-to-train" and training load data were analysed with a reliability mixed model; fixed effects accounted for session and weekly means, and random effects accounted for within-subject variability within and between weeks, in each of the three groups.

The magnitudes of all effects were assessed using standardised effect sizes (ES), where thresholds representing trivial, small, and moderate effects were respectively given by < 0.2, 0.2-0.6, and 0.6-1.2 times the combined between-subject baseline standard deviation (SD) [59]. For "readiness-to-train" and training load data, the standardising SD was derived in the mixed model from the random effects for a typical session.

Uncertainty in the estimates of effects are presented as 90% compatibility intervals (90% CI). Decisions about magnitudes accounting for the uncertainty were based on one-sided hypothesis tests [60]. The p value for rejecting an hypothesis of a given substantial magnitude was the area of the sampling t distribution of the effect statistic with values of that magnitude [60]. For comparisons of each concurrent group with the resistance-only group (i.e., clinically or practically relevant effects which could result in a treatment being implemented), hypotheses of harm  $(p^H)$  and benefit  $(p^B)$  were respectively rejected if  $p^H < 0.005$  and  $p^B < 0.25$  (strong and weak rejection, respectively). For all other effects (including comparisons between the concurrent groups, and analyses of "readiness-to-train" and training load data), hypotheses of a substantial negative  $(p^{-})$  and positive effect  $(p^{+})$  were rejected if their respective p values were < 0.05 (moderate rejection); if both hypotheses were rejected, effects were described as clearly trivial. If only one hypothesis was rejected, the *p* value for the other hypothesis (which corresponds to the posterior probability of the magnitude of the true effect in a reference Bayesian analysis with a minimally informative prior [61, 62], was reported using the following scale: *p* = 0.25-0.75, "*possibly*"; *p* = 0.75–0.95, "*likely*"; *p* = 0.95–0.995, "*very likely*"; p>0.995, "most likely" [59]. This scale was also used to interpret clearly trivial effects, which is given by the area of the sampling distribution in trivial values. If neither hypothesis was rejected, the effect was described as unclear, and the effect size is reported without a probabilistic qualifier. Only effects which are "likely", or greater, are considered meaningful.

To account for inflation of error arising from multiple inferences, effects were considered decisive with more conservative thresholds ( $p^{H} < 0.001$ ;  $p^{B} < 0.05$ ,  $p^{-/+} < 0.005$ ) and are formatted **bold** in tables, and with capitalised letters in figures. Precise *p* values (unless < 0.001) from the one-sided hypothesis tests, plus traditional NHST *p* values, are provided in S4 Appendix.

# Results

#### Countermovement jump performance

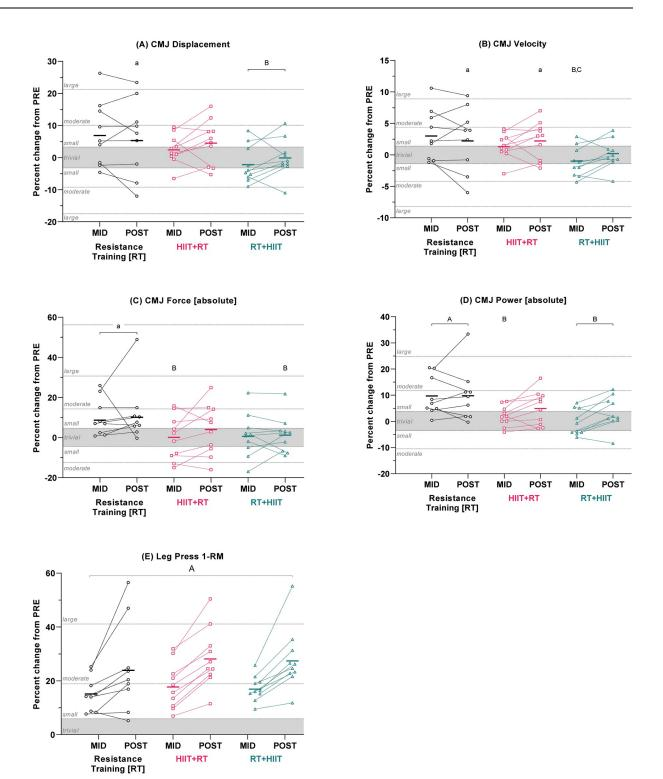
Five weeks of RT improved peak force ( $[ES \pm 90\% CI]$  absolute: 0.37 ±0.28) and power (absolute:  $0.50 \pm 0.21$ ; relative:  $0.42 \pm 0.25$ ); any changes in either concurrent training group were either trivial, not meaningful (i.e., only "possibly" different from PRE), or unclear. Compared to RT, RT+HIIT attenuated improvements in peak displacement (-0.55  $\pm$ 0.42), velocity (-0.57  $\pm$ 0.42), and power (absolute:  $-0.53 \pm 0.24$ ; relative:  $-0.54 \pm 0.32$ ). Similarly, compared to RT, HIIT+RT attenuated improvements in force (absolute: -0.37  $\pm$ 0.37) and power (absolute: -0.40  $\pm$ 0.22; rel*ative*:  $-0.35 \pm 0.29$ ). There was also an exercise order effect for velocity, favouring HIIT+RT  $(0.33 \pm 0.23)$ . After 9 weeks, RT improved all CMJ variables, with the exception of relative force (displacement:  $0.32 \pm 0.26$ ; velocity:  $0.31 \pm 0.25$ ; absolute force:  $0.43 \pm 0.29$ ; absolute power: 0.50 $\pm 0.26$ ; relative power: 0.39  $\pm 0.28$ ). Similar to RT, HIIT+RT improved peak velocity only (0.31)  $\pm 0.23$ ); all other changes for both concurrent groups were either trivial, not meaningful, or unclear. Compared to RT, RT+HIIT attenuated improvements in peak displacement (-0.33  $\pm 0.29$ ), absolute force (-0.38  $\pm 0.35$ ), and absolute power (-0.33  $\pm 0.28$ ) (Fig 3a-3d and Table 2). For most variables, the standard deviations (SD) of the within-group change scores PRE-to-POST were similar to, or less than, the SD of the change scores from the reliability study (i.e.,  $\sqrt{2\times CV}$ ; S1 Appendix), with the exception of absolute power, for which there was evidence of individual responses in RT and HIIT+RT (RT 7.6%; HIIT+RT 5.8%; vs 4.9%).

# Leg press 1-RM strength

All groups increased absolute leg press 1-RM after 5 weeks ( $[ES \pm 90\%CI]$  RT 0.49 ±0.14; HIIT +RT 0.56 ±0.18; RT+HIIT 0.54 ±0.14) and after 9 weeks (RT 0.74 ±0.29; HIIT+RT 0.86 ±0.24; RT+HIIT 0.84 ±0.24), with no between-group differences for the changes at either time-point (Fig 3e and Table 2). Similar effects were observed when 1-RM was expressed relative to body mass (kg<sup>·</sup>kg<sub>BM</sub><sup>-1</sup>), see S4 Appendix. The SD of the change scores PRE-to-POST (RT 12.4%, HIIT+RT 8.3%, RT+HIIT 7.9%, respectively) were considerably larger than the SD of the change scores in the reliability study (i.e.,  $\sqrt{2}$ ×CV = 4.9%; S1 Appendix), representing evidence of individual responses in each group.

# **Body composition**

After 5 weeks, any changes in total, upper-, and lower-body lean mass, as well as total fat mass, were either clearly trivial, or not meaningful. Likewise, any differences between groups were trivial or not substantial. After 9 weeks of training, only RT+HIIT induced small improvements in total lean mass ( $[ES \pm 90\% CI]$  0.26 ±0.08), upper body lean mass (0.29 ±0.09; S1 Fig), and total fat mass (-0.27 ±0.16). All other within-group changes were either clearly trivial, or not meaningful. However, all between-group differences were clearly trivial, with the exception of total fat mass, which was reduced more by RT+HIIT than RT (-0.32 ±0.18) (Fig 4a and 4b, and Table 2). Comparing the SDs of the changes PRE-to-POST with the SD of the changes in the reliability study (S1 Appendix), individual responses were evident in some groups for total lean mass (RT 2.3% vs 1.3%), upper body lean mass (HIIT+RT 2.4% vs 2.1%), lower body



**Fig 3. Percent changes in strength and power indices after 5 (MID) and 9 (POST) weeks of training.** (A) Peak CMJ displacement, (B) velocity, (C) force, (D) power, and (E) leg press 1-RM strength. Data are adjusted group means (solid dash), plus unadjusted individual percent changes. The trivial region was determined from the smallest worthwhile change for each variable  $(0.2 \times \text{combined between-subject baseline SD})$ . a/A = within-group difference vs PRE; b/B = between-group difference vs RT at same time point; c/C = between-group difference vs HIIT+RT at same time point. Capital letters denote effects that remained clear after adjustment for multiple comparisons.

https://doi.org/10.1371/journal.pone.0233134.g003

	PRE te	o MID		PRE to	POST	
	"Interfere	nce effect"	"Order effect"	"Interfere	nce effect"	"Order effect"
	RT vs HIIT+RT	<b>RT vs RT+HIIT</b>	HIIT+RT vs RT+HIIT	RT vs HIIT+RT	RT vs RT+HIIT	HIIT+RT vs RT+HIIT
Lower-body Maximal Streng	th					
Leg Press 1-RM	2.2, ±4.7%	1.6, ±3.3%	-0.6, ±4.2%	3.4, ±8.5%	2.8, ±8.4%	-0.6, ±6.0%
	Trivial, $^{ullet}$ $\leftrightarrow$	Trivial, $^{ullet}$ $\leftrightarrow$	Trivial, $^{ullet}$ $\leftrightarrow$	Trivial	Trivial	Trivial, $\bullet_{\leftrightarrow}$
Countermovement Jump Per	formance					
Peak CMJ Displacement	-4.2, ±6.3%	-8.4, ±6.0%	-4.4, ±3.4%	-0.8, ±5.0%	-5.1, ±4.3%	-4.3, ±4.1%
	Small, °↓	Small, ●↓	Small, °↓	Trivial, $^{\circ} \leftrightarrow$	Small, ●↓	Small, °↓
Peak CMJ Velocity	-1.7, ±2.8%	-3.9, ±2.8%	-2.3, ±1.5%	0.0, ±2.2%	-2.0, ±1.9%	-2.0, ±1.8%
	Small, °↓	Small, ●↓	Small, ●↓	Trivial, $^{\circ} \leftrightarrow$	Small, °↓	Small, °↓
Peak CMJ Force (absolute)	-8.0, ±7.4%	-7.4, ±7.6%	0.5, ±8.5%	-5.6, ±7.4%	-8.2, ±7.1%	-2.7, ±7.0%
	Small, ●↓	Small, °↓	Trivial	Small, °↓	Small, ●↓	Trivial, °↓
Peak CMJ Power (absolute)	-7.1, ±3.5%	-9.4, ±3.5%	-2.5, ±2.9%	-4.4, ±5.1% -6.0, ±4.7% -1.6, ±3.9%	-1.6, ±3.9%	
	Small, ●↓	Small, ●↓	<b>Trivial</b> , °↓	Small, °↓	Small, ●↓	Trivial, $\bullet_{\leftrightarrow}$
Body Composition						
Total Lean Mass	$0.1, \pm 1.6\%$	0.4, ±1.8%	$0.3, \pm 1.4\%$	0.1, ±1.6%	1.0, ±1.6%	0.9, ±1.1%
	Trivial, $\bullet_{\leftrightarrow}$	Trivial, $^{ullet}$ $\leftrightarrow$	Trivial, <sup>●</sup> ↔	Trivial, $\bullet_{\leftrightarrow}$	Trivial, $ullet \leftrightarrow$	Trivial, ●↔
Upper-Body Lean Mass	$0.7, \pm 1.4\%$	0.6, ±1.7%	-0.1, ±1.4%	0.5, ±1.8%	1.8, ±1.5%	$1.3, \pm 1.6\%$
	Trivial, $ullet_{\leftrightarrow}$	Trivial, $^{ullet}$ $\leftrightarrow$	Trivial, ●↔	Trivial, $\bullet_{\leftrightarrow}$	Trivial, $ullet_{\leftrightarrow}$	Trivial, $ullet_{\leftrightarrow}$
Lower-Body Lean Mass	-0.6, ±2.4%	-0.6, ±2.4% 0.4, ±2.9% 0.9, ±2.3% -0.3, ±2.2% -0.2, ±2.3%	$0.1, \pm 1.7\%$			
	Trivial, $\bullet \leftrightarrow$	Trivial, $^{ullet}$ $\leftrightarrow$	Trivial, ●↔	Trivial, $\bullet_{\leftrightarrow}$	Trivial, $ullet \leftrightarrow$	Trivial, $ullet_{\leftrightarrow}$
Total Fat Mass	-3.9, ±5.2%	-8.9, ±4.5%	-5.2, ±6.0%	-4.9, ±6.5%	-12.8, ±6.3%	-8.3, ±7.7%
	Trivial, $ullet \leftrightarrow$	Small, °↑	Trivial, <sup>●</sup> ↔	Trivial, $ullet_{\leftrightarrow}$	Small, <sup>●</sup> ↑	Small, °↑
Aerobic Fitness						
VО <sub>2реак</sub> (relative)	7.9, ±4.1%	8.0, ±5.2%	0.1, ±4.9%	11.0, ±3.5%	10.0, ±3.7%	-0.9, ±2.9%
-1	Small, ●↑	nall, <sup>●</sup> ↑ Small, <sup>●</sup> ↑ Trivial Moderate, <sup>●</sup> ↑ Small,	Small, ●↑	Trivial, 🕈		
actate Threshold	15.2, ±8.9%	9.9, ±9.1%	-4.6, ±4.8%	22.3, ±12.4%	18.7, ±13.6%	-3.0, ±7.2%
	Moderate, ●↑	Small ●↑	Small, °↓	Moderate, ●↑	Moderate, ●↑	Trivial, °↓
Peak Aerobic Power	Power 11.0, ±6.2% 9.8, ±5.2% -1.0, ±4.9% 15.7, ±6.29	15.7, ±6.2%	15.1, ±6.4%	-0.5, ±5.5%		
	Small, ●↑	Small, <sup>●</sup> ↑	Trivial, ●	Moderate, ●↑	Moderate, ●↑	Trivial

Table 2. Between-group comparisons of changes in all performance measures, from *PRE-to-MID* and *PRE-to-POST* training. Data are mean percent differences and 90% compatibility intervals (±90%CI), plus magnitude-based decisions of standardised effect sizes (ES) and qualitative likelihoods<sup>†</sup>.

 $^{\dagger}$  < 0.20 = trivial; 0.20–0.60 = small; 0.60–1.2 = moderate. 0.20 defined smallest important effects.

° possible effect (i.e. p = 0.25-0.75);

• likely or greater effect (i.e.,  $p \ge 0.75$ ); "unclear" comparisons have no symbol. Effects that remained clear after adjustment for multiple inferences are in **bold**.

<sup>1</sup> harmful/negative;

<sup>†</sup> beneficial/positive;

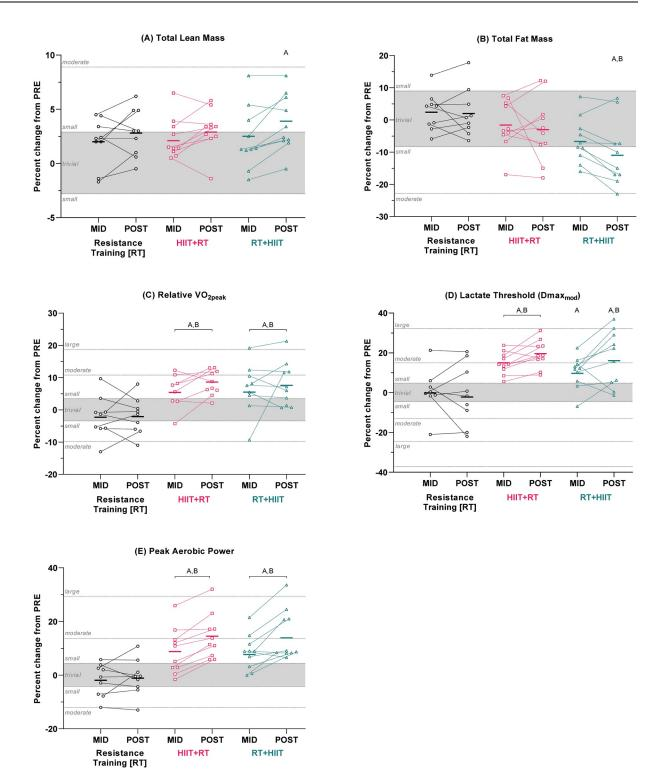
 $\stackrel{\leftrightarrow}{}$  trivial.

https://doi.org/10.1371/journal.pone.0233134.t002

lean mass (RT 3.2%, HIIT+RT 2.1%, RT+HIIT 2.4%, vs 1.6%) and total fat mass (RT 6.3%, HIIT+RT 11.0%, RT+HIIT 11.7%, vs 4.1%).

# Aerobic fitness

After 5 weeks, concurrent training, regardless of exercise order, improved  $\dot{VO}_{2peak}$  ([*ES* ±90% *CI*] HIIT+RT 0.31 ±0.18; RT+HIIT 0.31 ±0.25),  $\dot{W}_{LT}$  (HIIT+RT 0.60 ±0.17; RT+HIIT 0.40 ±0.21), and  $\dot{W}_{peak}$  (HIIT+RT 0.39 ±0.21; RT+HIIT 0.35 ±0.15). These changes were superior to RT ( $\dot{VO}_{2peak}$ : RTvsHIIT+RT 0.44 ±0.24; RTvsRT+HIIT 0.45 ±0.29;  $\dot{W}_{LT}$ : RTvsHIIT+RT: 0.61



**Fig 4.** Percent changes in body composition and aerobic fitness after 5 (MID) and 9 (POST) weeks of training. (A) Total lean mass, (B) total fat mass, (C) relative  $\dot{V}O_2$  peak, (D) lactate threshold, and (E) peak aerobic power. Data are adjusted group means (solid dash) with unadjusted individual percent changes. The trivial region was determined from the smallest worthwhile change for each variable (0.2 × combined between-subject baseline SD). a/A = within-group difference vs PRE; b/B = between-group difference vs RT at same time point; c/C = between-group difference vs HIIT+RT at same time point. Capital letters denote effects that remained clear after adjustment for multiple comparisons. *N.B. due to an equipment fault at the time of testing, PRE-to-MID changes are unavailable for 2 participants in HIIT+RT* ( $\dot{V}O_2$  peak), and one from RT ( $\dot{W}_{1,T}$ ).

https://doi.org/10.1371/journal.pone.0233134.g004

±0.35;  $W_{peak}$ : RTvsHIIT+RT: 0.49 ±0.28; RTvsRT+HIIT: 0.44 ±0.24). Likewise, after 9 weeks, both concurrent groups similarly improved  $\dot{VO}_{2peak}$  (HIIT+RT 0.48 ±0.15; RT+HIIT 0.43 ±0.17),  $\dot{W}_{LT}$  (HIIT+RT 0.77 ±0.21; RT+HIIT 0.64 ±0.33) and  $\dot{W}_{peak}$  (HIIT+RT 0.63 ±0.23; RT +HIIT 0.61 ±0.23). Again, these changes were superior to RT ( $\dot{VO}_{2peak}$ : RTvsHIIT+RT 0.61 ±0.22; RTvsRT+HIIT 0.56 ±0.23;  $\dot{W}_{LT}$ : RTvsHIIT+RT 0.87 ±0.47; RTvsRT+HIIT 0.74 ±0.51;  $\dot{W}_{peak}$ : RTvsHIIT+RT 0.68 ±0.29; RTvsRT+HIIT 0.65 ±0.29). There were no clear differences between concurrent exercise orders for any variable, at any time point (Fig 4c-4e and Table 2). Comparing the SDs of the changes PRE-to-POST with the SD of the changes in the reliability study (S1 Appendix), individual responses were evident in some groups for absolute  $\dot{VO}_{2peak}$  (RT 5.9% vs 4.4%),  $\dot{W}_{LT}$  (RT 17.1%, RT+HIIT 12.8% vs 5.5%), and  $\dot{W}_{peak}$  (RT 6.7%, HIIT+RT 7.1%, RT+HIIT 7.5%, vs 4.5%).

#### **Training load**

All groups completed similar *external* loads in the endurance and resistance sessions, respectively (Table 3). The HIIT+RT group perceived a greater resistance exercise internal load than both RT (*mean diff*  $\pm$  90%*CI*: 25  $\pm$  20%, *ES*  $\pm$ 90% *CI*: 0.84  $\pm$ 0.60) and RT+HIIT (-18  $\pm$  9.3%, -0.76  $\pm$ 0.44); there was no clear difference between RT and RT+HIIT. There was also no difference between HIIT+RT and RT+HIIT for endurance exercise internal load.

Table 3. Average weekly training loads (both internal and external), and average	e "readiness-to-train" (RTT) scores for the prescribed training sessions
(mean ± SD).	

	RT $(n = 9)$	HIIT+RT $(n = 10)$	RT+HIIT $(n = 10)$
raining compliance (%)	98 ± 3	96 ± 4	95 ± 5
Resistance Sessions			
Average Internal Load (AU)	$269 \pm 100$	$337 \pm 84^{-A,C}$	275 ± 76
Absolute Volume Load (kg)*	$14,800 \pm 3,900$	$14,200 \pm 4,500$	$14,600 \pm 3,400$
RTT total score	$18.1 \pm 2.7$	$16.3 \pm 2.9$ <sup>A</sup>	$17.5 \pm 3.4$
Fatigue	$3.3 \pm 0.8$	3.0 ± 0.8	$3.2 \pm 1.0$
Sleep	$3.6 \pm 0.8$	$3.4 \pm 0.8$	$3.5\pm0.9$
General Muscle Soreness	$3.4 \pm 0.9$	$2.9\pm0.8$ $^{\rm A}$	$3.1 \pm 1.0$
Stress	$3.8 \pm 0.6$	$3.4\pm0.8$ <sup>A</sup>	$3.7 \pm 0.7$
Mood	$4.0 \pm 0.5$	$3.6 \pm 0.7^{\text{ A,C}}$	$4.0 \pm 0.6$
ndurance Sessions			
Average Internal Load	-	$218 \pm 71$	217 ± 49
Absolute Work Done (kJ)	-	997 ± 230	$929 \pm 190$
RTT total score	-	17.1 ± 3.1	17.3 ± 3.3
Fatigue	-	3.2 ± 0.9	$3.2 \pm 0.9$
Sleep	-	3.4 ± 0.9	$3.5\pm0.9$
General Muscle Soreness	-	3.3 ± 0.9	$3.0 \pm 0.9$
Stress	-	$3.5 \pm 0.8$	$3.7\pm0.7$
Mood	-	3.7 ± 0.7	$3.9 \pm 0.6$

<sup>A</sup> = difference vs RT;

<sup>C</sup> = difference vs RT+HIIT. Capital letters denote effects remained clear after adjustment for multiple comparisons.

\*sets × reps × weight lifted (kg)

https://doi.org/10.1371/journal.pone.0233134.t003

#### Readiness-to-train

Before the resistance sessions, the HIIT+RT group reported lower (i.e., worse) scores than RT for total wellbeing (*raw mean difference*  $\pm$  90% *CI*: -1.8  $\pm$  1.4, *ES*  $\pm$ 90% *CI*: -0.60  $\pm$ 0.46), general muscle soreness (-0.6  $\pm$  0.4, -0.62  $\pm$ 0.46), stress (-0.4  $\pm$  0.3, -0.51  $\pm$ 0.40), and mood (-0.4  $\pm$  0.2, -0.68  $\pm$ 0.39). Mood scores were also greater in RT+HIIT than HIIT+RT (0.4  $\pm$  0.3, 0.65  $\pm$ 0.47). There were no differences between RT and RT+HIIT for any measure. Before the endurance sessions, there were no clear differences between HIIT+RT and RT+HIIT for any measure (Table 3).

# Discussion

We discovered in healthy, moderately-active men that concurrent training improved both maximal strength and lean mass comparably to resistance-only training, irrespective of the exercise order. Furthermore, both concurrent groups (HIIT+RT and RT+HIIT), but not RT, similarly improved  $\dot{VO}_{2peak}$ ,  $\dot{W}_{LT}$ , and  $\dot{W}_{peak}$ , independent of exercise order. However, compared to RT, performing concurrent RT+HIIT training for nine weeks attenuated the development of CMJ displacement, force, and power. Only RT+HIIT training induced a meaningful reduction in total fat mass.

## Countermovement jump performance

Nine weeks of resistance-only training improved most measures of CMJ performance (with the exception of force expressed relative to body mass). In comparison, RT+HIIT mitigated the development of CMJ displacement, as well as absolute force and power. Our findings are congruent with previous reports of attenuated CMJ force and power [35, 63], and jump height [39, 63, 64] following concurrent training. We are uncertain why CMJ force and power were reduced following RT+HIIT; however, since strength and total lean mass were unaffected, we speculate that other neuromuscular mechanisms may be responsible. Previous studies have demonstrated reductions in voluntary rapid activation of trained muscles [38] with concurrent versus single-mode training, subsequently limiting the force-generating capacity of the muscle. However, as we did not measure changes in voluntary activation, it is difficult to provide a mechanistic explanation for the divergent between-group changes in the CMJ parameters. Nonetheless, our findings lend support to the notion that force and power production may be more susceptible to the interference effect than muscle strength and hypertrophy [10, 65], particularly when resistance exercise is performed first. Of note, similar attenuations were not evident in the HIIT+RT group. It is possible that the whole-body RT session may have induced greater, and longer-lasting neuromuscular fatigue than that of the HIIT cycling session, which when performed after RT, compromised neuromuscular adaptations governing force-generating capacity. Clearly, more research is needed to determine the neuromuscular mechanisms by which HIIT interferes with RT-induced improvements in CMJ performance. Nonetheless, the present results suggest that if the aim is to maximise power-related adaptations, where possible, RT should be performed in isolation (i.e.,  $\geq 24$  h recovery between sessions), or if performed on the same day, scheduled at least 3 hours after HIIT.

# Maximal strength

Endurance exercise has been proposed to 'acutely' hinder resistance training quality, either through exercise-induced residual fatigue, or an anticipatory reduction in effort (if resistance training is performed first) [12, 36, 66]. In the present study, resistance training volume and subsequent improvements in 1-RM strength were similar following both resistance-only and

concurrent training (irrespective of exercise order), corroborating previous findings [4, 67–72]. Furthermore, the observed improvement (~24–28%) is typical of 1-RM leg press gains previously-reported in similar populations [73–75].

We previously demonstrated attenuated strength gains following 8 weeks of concurrent HIIT+RT training, when sessions were performed in close proximity (10 min) [35]. In the present study, we adopted a more ecologically-valid between-mode recovery period of 3 hours, as is often utilised in many athletic populations [40-43]. This duration may have afforded participants sufficient time to recover, and to implement nutritional strategies to support subsequent exercise performance and training adaptations. Given the matched *external* resistance volume-loads across all three groups, it appears the performance of the second session, and thus the stimulus for strength development, was unimpeded by the prior HIIT session, thereby preventing an interference effect. However, the "readiness-to-train" and internal load data suggest performing HIIT first reduced perceptions of readiness prior to, and increased perceptions of effort during, the resistance training sessions compared to RT and RT+HIIT, who performed resistance exercise first. The physiological stress associated with a prior bout of HIIT may have induced some residual fatigue or muscle soreness that had not fully dissipated during the 3-hour recovery, whilst the RT group had a lower total training volume and longer recovery period between training sessions, possibly contributing to lower perceptions of soreness. While this did not translate into impaired resistance training loads and strength gains, it remains speculative whether a longer training program duration would have elicited more observable differences in both internal and external loads, and subsequent strength adaptations. Indeed, others have observed greater increases in training loads over 12 weeks when performing resistance training sessions first, compared to the reverse order [19], and attenuated strength gains only after 8 weeks of training [76, 77]. Despite influencing subjective measures, it is possible the HIIT modality (cycling) and intensity did not impair neuromuscular function to a degree necessary to reduce subsequent RT performance and volume-loads. However, it is also worth noting that the "readiness-to-train" questionnaire was conducted before the warmup, and perceptions of readiness may have improved afterwards, as has been observed elsewhere [78]. Nonetheless, the present short-term concurrent training program, regardless of exercise order, did not limit the development of maximal, lower-body dynamic strength, compared to resistance-only training, in healthy, moderately-active men.

#### **Body composition**

Although changes in total lean mass were only considered meaningful for RT+HIIT (both RT and HIIT+RT induced "*possible*" changes), all groups showed trivial-to-small positive effects, the differences between which were trivial. We have previously demonstrated attenuations to DXA-derived increases in lower-body lean mass, when resistance training was performed 10 minutes after HIIT cycling [35]. However, much of the existing literature does not support an interference effect of endurance exercise on hypertrophy [9], and attenuations in strength have been observed without compromised hypertrophy [76]. A recent meta-analysis also reported no interfering effect of concurrent HIIT and RT on both total and lower-body lean mass [79]. High-intensity contractions recruit more high-threshold, fast-twitch motoneurons [80], and the biomechanical similarities between the HIIT cycling and lower-body resistance exercises [81] may have provided a synergistic, rather than antagonistic, hypertrophic stimulus to a greater range of muscle fibres [9, 79]. Finally, consistent with recommendations for maximising post-exercise protein synthesis [58], participants were provided with protein after every session (0.25 g'kg<sub>BM</sub><sup>-1</sup> [ $\approx$  20 g protein,  $\approx$  2 g leucine/serving]). They were also habitually consuming ~1.9-2.1 g'kg<sub>BM</sub><sup>-1</sup> of protein (determined via food diaries conducted at baseline),

which is in excess of the upper limit (~1.6 g kg<sub>BM</sub>·d<sup>-1</sup>) for maximising resistance traininginduced changes in fat-free mass [82].

Concurrent RT+HIIT training reduced total fat mass, whilst both HIIT+RT and RT induced only trivial changes. Similar reductions (-16.2%) have been observed in sedentary men undergoing 8 weeks of performing resistance training 15–20 minutes before runningbased endurance sessions [83]. A prior bout of resistance exercise has been shown to increase oxygen uptake [84, 85] and fat metabolism [86, 87] during subsequent endurance exercise. As such, performing resistance exercise before endurance exercise may promote greater overall energy expenditure and potentially fat metabolism. However, others have demonstrated no order effect on oxygen consumption both during [88, 89] and after concurrent sessions [90]. Rather than the training program *per se*, it is also possible the divergent group changes in fat mass may relate to changes in overall energy intake over the course of the training program. A limitation of the study is that habitual energy intake was only quantified using food diaries at baseline. However, using the body composition data and assumed energy densities of fat-free mass  $(1 \text{ kcal} \cdot \text{g}^{-1})$  and fat mass  $(9.5 \text{ kcal} \cdot \text{g}^{-1}) [91-93]$ , we were able to estimate changes in energy balance between time-points, which were almost perfectly correlated with changes in fat mass (*PRE-to-MID* r = 0.980,  $R^2 = 0.960$ ; *PRE-to-POST* r = 0.987,  $R^2 = 0.974$ ). Furthermore, the majority of RT+HIIT participants (depicted in S2 Fig) appear to have been in a negative energy balance throughout the study, whilst the HIIT+RT and RT cohorts appear more evenly split across positive and negative energy states. Collectively, the results suggest that greater fat mass losses are achieved when under a greater energy deficit, regardless of the different training modes completed herein.

## Aerobic fitness

Unlike resistance training adaptations, the development of aerobic capacity may not be as susceptible to the interference effect [10], though some evidence indicates acute endurance performance may still be compromised by prior resistance exercise-induced muscle soreness and damage, neuromuscular fatigue, reduced movement efficiency, and muscle glycogen depletion [94]. Thus, training in such a way may diminish subsequent endurance-related adaptations. Indeed, performing HIIT before RT for 12 weeks improved VO<sub>2max</sub> and 4-km time trial performance more than the reverse order [23]. Others demonstrated greater improvements in  $VO_{2peak}$  when RT and HIIT sessions were separated by 24 h, compared to 0 h and 6 h [43]. Our concurrent training program, with only 3 h between sessions, induced small-to-moderate improvements in  $\dot{VO}_{2peak}$ ,  $\dot{W}_{LT}$ , and  $\dot{W}_{peak}$  regardless of exercise order, whilst RT training did not. The conflicting findings to those demonstrating order-dependent [23] and sub-optimal [43] endurance adaptations are likely due to the different endurance modalities employed. The previous studies utilised running [23, 43], whereas we employed cycling. Performing resistance exercise first has been shown to impair subsequent running performance more than the reverse order [13]. Furthermore, running is weight-bearing, and may induce greater physiological stress than cycling due to the greater eccentric loading involved [95]. It is possible that residual neuromuscular fatigue from the prior RT sessions may have compromised running performance (and thus, the stimulus for endurance-related adaptations) to a greater extent in the previous studies, and necessitated a longer recovery between modes than if combined with HIIT cycling [95], which also bares greater biomechanical similarities to the RT exercises performed than running [81]. The present findings could be expected, given the similar internal and external endurance training loads in both concurrent groups. Furthermore, the improvements in relative VO<sub>2neak</sub> (~8 to 9%) are commensurate with other studies using similar

participant cohorts, showing neither an interference [8, 37, 76, 96], nor an exercise order effect [20, 22, 27, 30, 32] on endurance capacity. Whilst the mechanisms contributing to the improved aerobic fitness in the present study were not determined, both concurrent groups displayed robust increases in aerobic capacity and power, supporting the view that the development of aerobic fitness is not limited by the addition of resistance training. However, we did not include any direct measures of indices of endurance performance (e.g., fixed distance or work-based time trial performance, tests for economy of movement), which may be affected by concurrent training session order and recovery duration (see [94, 95]).

#### Other considerations

Although this study specifically investigated the role of exercise order, the effects of other training and "*non-training*" variables cannot be ignored when interpreting the results [97]. For example, a training frequency  $> 3 \text{ d'wk}^{-1}$  may increase the likelihood of an interference effect [10, 76, 98]. Furthermore, prolonging the between-mode recovery duration (> 8-24 hours) may further benefit resistance exercise performance [16], strength [6, 36], hypertrophy [6, 7], and aerobic adaptations [22]. The relatively short (9-week) training period and the participants' training status may also have affected the observed adaptations. When unaccustomed to a particular training regimen, several generic adaptations are induced, independent of the type of stimulus [99–102], whereas an interference effect, particularly to strength, may become more apparent in highly-trained individuals with prolonged training backgrounds (and for whom the potential for adaptation is comparatively lower) [103].

We also acknowledge the small sample sizes of each group, which we have determined would need to be 1.1-2.6× greater for the unclear mean effects to have acceptably narrow compatibility intervals. Furthermore, many of the standard deviations of the within-group change scores exceeded the SDs of the change scores derived in the reliability study (S1 Appendix), by a sufficient margin to indicate reasonable evidence for individual responses in all groups. The individual responses also appeared to be greater in some groups than in others; however, the small sample size precluded between-group comparisons of the individual responses [104].

# Conclusions

Concurrent exercise order does not appear to mediate the interference to hallmark resistance or endurance adaptations in moderately-active men, over a short-term training period. However, some measures of countermovement jump performance (peak displacement, force, and power) were compromised, particularly when RT was performed before HIIT. Furthermore, the exercise order may alter the participants' motivation to train, by negatively affecting their subjective perceptions of effort during resistance exercise sessions when performed after endurance exercise sessions (i.e., HIIT+RT order). Whilst the long-term implications (months-to-years) of training in this way cannot be determined from the present work, healthy, moderately-active individuals engaging in same-day concurrent training with short recovery durations may wish to choose an exercise order based on individual preference, or, perhaps more importantly, periodised according to the most important goals of a specific training phase.

# Supporting information

**S1** Appendix. Reliability data for each primary variable. (PDF)

**S2** Appendix. Training program details. (PDF)

**S3** Appendix. Subjective questionnaires and scales, and 1-RM prediction table. (PDF)

**S4** Appendix. Summary of all within-group and between-group comparisons. (PDF)

S1 Fig. Percent changes in (A) upper- and (B) lower-body lean mass after 5 (MID) and 9 (POST) weeks of training.

(TIF)

S2 Fig. Correlations between changes in fat mass and estimated energy balance, from (A) PRE-to-MID, and (B) PRE-to-POST training. (TIF)

#### Acknowledgments

We gratefully acknowledge the dedicated efforts and commitment of the participants volunteered to participate in this study, without whom this research would not have been possible. We would also like to thank Nicholas Saner, Nathan Pitchford, Claire Plissonneau, and Alejandra Villarreal for their assistance with the data collection.

## **Author Contributions**

**Conceptualization:** Matthew J. -C. Lee, Jackson J. Fyfe, Stuart M. Phillips, David J. Bishop, Jonathan D. Bartlett.

Data curation: Matthew J. -C. Lee, James K. Ballantyne, Javier Chagolla, William G. Hopkins.

Formal analysis: Matthew J. -C. Lee, William G. Hopkins.

Investigation: Matthew J. -C. Lee, James K. Ballantyne, Javier Chagolla.

Methodology: Matthew J. -C. Lee, James K. Ballantyne, Javier Chagolla.

Project administration: Matthew J. -C. Lee, David J. Bishop, Jonathan D. Bartlett.

Supervision: Jackson J. Fyfe, Stuart M. Phillips, David J. Bishop, Jonathan D. Bartlett.

Visualization: Matthew J. -C. Lee.

Writing – original draft: Matthew J. -C. Lee, William G. Hopkins, David J. Bishop, Jonathan D. Bartlett.

Writing – review & editing: Matthew J. -C. Lee, James K. Ballantyne, Javier Chagolla, William G. Hopkins, Jackson J. Fyfe, Stuart M. Phillips, David J. Bishop, Jonathan D. Bartlett.

#### References

- Fyfe JJ, Bishop DJ, Stepto NK. Interference between concurrent resistance and endurance exercise: molecular bases and the role of individual training variables. Sports medicine (Auckland, NZ). 2014; 44 (6):743–62. https://doi.org/10.1007/s40279-014-0162-1 PMID: 24728927.
- Hawley JA. Molecular responses to strength and endurance training: are they incompatible? Applied physiology, nutrition, and metabolism = Physiologie appliquee, nutrition et metabolisme. 2009; 34 (3):355–61. https://doi.org/10.1139/H09-023 PMID: 19448698.
- Cantrell GS, Schilling BK, Paquette MR, Murlasits Z. Maximal strength, power, and aerobic endurance adaptations to concurrent strength and sprint interval training. European journal of applied physiology.

2014; 114(4):763–71. Epub 2014/01/07. https://doi.org/10.1007/s00421-013-2811-8 PMID: 24390691.

- Glowacki SP, Martin SE, Maurer A, Baek W, Green JS, Crouse SF. Effects of resistance, endurance, and concurrent exercise on training outcomes in men. Medicine and science in sports and exercise. 2004; 36(12):2119–27. Epub 2004/12/01. <u>https://doi.org/10.1249/01.mss.0000147629.74832.52</u> PMID: 15570149.
- Laird RHt, Elmer DJ, Barberio MD, Salom LP, Lee KA, Pascoe DD. Evaluation of performance improvements after either resistance training or sprint interval-based concurrent training. Journal of strength and conditioning research / National Strength & Conditioning Association. 2016; 30 (11):3057–65. Epub 2016/10/25. https://doi.org/10.1519/jsc.000000000001412 PMID: 26950345.
- McCarthy JP, Agre JC, Graf BK, Pozniak MA, Vailas AC. Compatibility of adaptive responses with combining strength and endurance training. Medicine and science in sports and exercise. 1995; 27 (3):429–36. Epub 1995/03/01. PMID: 7752872.
- McCarthy JP, Pozniak MA, Agre JC. Neuromuscular adaptations to concurrent strength and endurance training. Medicine and science in sports and exercise. 2002; 34(3):511–9. Epub 2002/03/07. https://doi.org/10.1097/00005768-200203000-00019 PMID: 11880817.
- Leveritt M, Abernethy PJ, Barry B, Logan PA. Concurrent strength and endurance training: the influence of dependent variable selection. Journal of strength and conditioning research / National Strength & Conditioning Association. 2003; 17(3):503–8. Epub 2003/08/22. PMID: 12930177.
- Murach KA, Bagley JR. Skeletal muscle hypertrophy with concurrent exercise training: contrary evidence for an interference effect. Sports medicine (Auckland, NZ). 2016; 46(8):1029–39. Epub 2016/03/05. https://doi.org/10.1007/s40279-016-0496-y PMID: 26932769.
- Wilson JM, Marin PJ, Rhea MR, Wilson SM, Loenneke JP, Anderson JC. Concurrent training: a metaanalysis examining interference of aerobic and resistance exercises. Journal of strength and conditioning research / National Strength & Conditioning Association. 2012; 26(8):2293–307. https://doi.org/10. 1519/JSC.0b013e31823a3e2d PMID: 22002517
- Fyfe JJ, Loenneke JP. Interpreting adaptation to concurrent compared with single-mode exercise training: some methodological considerations. Sports medicine (Auckland, NZ). 2018; 48(2):289–97. Epub 2017/11/12. https://doi.org/10.1007/s40279-017-0812-1 PMID: 29127601.
- Leveritt M, Abernethy PJ, Barry BK, Logan PA. Concurrent strength and endurance training. A review. Sports medicine (Auckland, NZ). 1999; 28(6):413–27. Epub 2000/01/07. https://doi.org/10.2165/ 00007256-199928060-00004 PMID: 10623984.
- Doma K, Deakin GB. The effects of strength training and endurance training order on running economy and performance. Applied physiology, nutrition, and metabolism = Physiologie appliquee, nutrition et metabolisme. 2013; 38(6):651–6. Epub 2013/06/04. https://doi.org/10.1139/apnm-2012-0362 PMID: 23724883.
- Inoue DS, Panissa VL, Monteiro PA, Gerosa-Neto J, Rossi FE, Antunes BM, et al. Immunometabolic responses to concurrent training: the effects of exercise order in recreational weightlifters. Journal of strength and conditioning research / National Strength & Conditioning Association. 2016; 30(7):1960– 7. Epub 2015/12/03. https://doi.org/10.1519/jsc.000000000001281 PMID: 26626027.
- **15.** Jones TW, Howatson G, Russell M, French DN. Effects of strength and endurance exercise order on endocrine responses to concurrent training. European journal of sport science. 2017; 17(3):326–34. Epub 2016/11/08. https://doi.org/10.1080/17461391.2016.1236148 PMID: 27817246.
- Sporer BC, Wenger HA. Effects of aerobic exercise on strength performance following various periods of recovery. Journal of strength and conditioning research / National Strength & Conditioning Association. 2003; 17(4):638–44. Epub 2003/11/26. PMID: 14636098.
- Grgic J, Schoenfeld BJ, Davies TB, Lazinica B, Krieger JW, Pedisic Z. Effect of Resistance Training Frequency on Gains in Muscular Strength: A Systematic Review and Meta-Analysis. Sports medicine (Auckland, NZ). 2018; 48(5):1207–20. https://doi.org/10.1007/s40279-018-0872-x PMID: 29470825
- Schoenfeld BJ, Ogborn D, Krieger JW. Dose-response relationship between weekly resistance training volume and increases in muscle mass: A systematic review and meta-analysis. Journal of sports sciences. 2017; 35(11):1073–82. Epub 2016/07/20. https://doi.org/10.1080/02640414.2016.1210197 PMID: 27433992.
- Cadore EL, Izquierdo M, Pinto SS, Alberton CL, Pinto RS, Baroni BM, et al. Neuromuscular adaptations to concurrent training in the elderly: effects of intrasession exercise sequence. Age. 2013; 35 (3):891–903. https://doi.org/10.1007/s11357-012-9405-y PMID: 22453934.
- Cadore EL, Izquierdo M, Alberton CL, Pinto RS, Conceicao M, Cunha G, et al. Strength prior to endurance intra-session exercise sequence optimizes neuromuscular and cardiovascular gains in elderly men. Experimental gerontology. 2012; 47(2):164–9. <u>https://doi.org/10.1016/j.exger.2011.11.013</u> PMID: 22178632.

- Pinto SS, Cadore EL, Alberton CL, Zaffari P, Bagatini NC, Baroni BM, et al. Effects of intra-session exercise sequence during water-based concurrent training. International journal of sports medicine. 2014; 35(1):41–8. Epub 2013/06/19. https://doi.org/10.1055/s-0033-1345129 PMID: 23771835.
- Schumann M, Yli-Peltola K, Abbiss CR, Hakkinen K. Cardiorespiratory Adaptations during Concurrent Aerobic and Strength Training in Men and Women. PloS one. 2015; 10(9):e0139279. Epub 2015/09/ 30. https://doi.org/10.1371/journal.pone.0139279 PMID: 26418015.
- Chtara M, Chamari K, Chaouachi M, Chaouachi A, Koubaa D, Feki Y, et al. Effects of intra-session concurrent endurance and strength training sequence on aerobic performance and capacity. British journal of sports medicine. 2005; 39(8):555–60. https://doi.org/10.1136/bjsm.2004.015248 PMID: 16046343.
- Kuusmaa M, Schumann M, Sedliak M, Kraemer WJ, Newton RU, Malinen JP, et al. Effects of morning versus evening combined strength and endurance training on physical performance, muscle hypertrophy, and serum hormone concentrations. Applied physiology, nutrition, and metabolism = Physiologie appliquee, nutrition et metabolisme. 2016; 41(12):1285–94. Epub 2016/11/20. <u>https://doi.org/10.1139/</u> apnm-2016-0271 PMID: 27863207.
- Murlasits Z, Kneffel Z, Thalib L. The physiological effects of concurrent strength and endurance training sequence: A systematic review and meta-analysis. Journal of sports sciences. 2018; 36(11):1212– 9. Epub 2017/08/08. https://doi.org/10.1080/02640414.2017.1364405 PMID: 28783467.
- Eddens L, van Someren K, Howatson G. The role of intra-session exercise sequence in the interference effect: a systematic review with meta-analysis. Sports medicine (Auckland, NZ). 2018; 48 (1):177–88. Epub 2017/09/17. https://doi.org/10.1007/s40279-017-0784-1 PMID: 28917030
- Collins MA, Snow TK. Are adaptations to combined endurance and strength training affected by the sequence of training? Journal of sports sciences. 1993; 11(6):485–91. https://doi.org/10.1080/ 02640419308730017 PMID: 8114172.
- Davitt PM, Pellegrino JK, Schanzer JR, Tjionas H, Arent SM. The effects of a combined resistance training and endurance exercise program in inactive college female subjects: does order matter? Journal of strength and conditioning research / National Strength & Conditioning Association. 2014; 28 (7):1937–45.
- Eklund D, Schumann M, Kraemer WJ, Izquierdo M, Taipale RS, Hakkinen K. Acute Endocrine and Force Responses and Long-Term Adaptations to Same-Session Combined Strength and Endurance Training in Women. Journal of strength and conditioning research / National Strength & Conditioning Association. 2016; 30(1):164–75. Epub 2015/05/29. <u>https://doi.org/10.1519/jsc.000000000001022</u> PMID: 26020708.
- MacNeil LG, Glover E, Bergstra TG, Safdar A, Tarnopolsky MA. The order of exercise during concurrent training for rehabilitation does not alter acute genetic expression, mitochondrial enzyme activity or improvements in muscle function. PloS one. 2014; 9(10):e109189. Epub 2014/10/08. <u>https://doi.org/10.1371/journal.pone.0109189</u> PMID: 25289940.
- McGawley K, Andersson PI. The order of concurrent training does not affect soccer-related performance adaptations. International journal of sports medicine. 2013; 34(11):983–90. Epub 2013/05/24. https://doi.org/10.1055/s-0033-1334969 PMID: 23700329.
- Schumann M, Kuusmaa M, Newton RU, Sirparanta AI, Syvaoja H, Hakkinen A, et al. Fitness and lean mass increases during combined training independent of loading order. Medicine and science in sports and exercise. 2014; 46(9):1758–68. <u>https://doi.org/10.1249/MSS.000000000000303</u> PMID: 24518195.
- Wilhelm EN, Rech A, Minozzo F, Botton CE, Radaelli R, Teixeira BC, et al. Concurrent strength and endurance training exercise sequence does not affect neuromuscular adaptations in older men. Experimental gerontology. 2014; 60:207–14. Epub 2014/12/03. <u>https://doi.org/10.1016/j.exger.2014.11.007</u> PMID: 25449853.
- Cadore EL, Pinto RS, Lhullier FL, Correa CS, Alberton CL, Pinto SS, et al. Physiological effects of concurrent training in elderly men. International journal of sports medicine. 2010; 31(10):689–97. Epub 2010/07/10. https://doi.org/10.1055/s-0030-1261895 PMID: 20617484.
- Fyfe JJ, Bartlett JD, Hanson ED, Stepto NK, Bishop DJ. Endurance training intensity does not mediate interference to maximal lower-body strength gain during short-term concurrent training. Frontiers in physiology. 2016; 7:487. Epub 2016/11/20. <u>https://doi.org/10.3389/fphys.2016.00487</u> PMID: 27857692.
- Sale D, Jacobs I, MacDougall J, Garner S. Comparison of two regimens of concurrent strength and endurance training. Medicine and science in sports and exercise. 1990; 22(3):348–56. PMID: 2381303.
- 37. Bell GJ, Syrotuik D, Martin TP, Burnham R, Quinney HA. Effect of concurrent strength and endurance training on skeletal muscle properties and hormone concentrations in humans. European journal of

applied physiology. 2000; 81(5):418–27. Epub 2000/04/06. <u>https://doi.org/10.1007/s004210050063</u> PMID: 10751104.

- Häkkinen K, Alen M, Kraemer WJ, Gorostiaga E, Izquierdo M, Rusko H, et al. Neuromuscular adaptations during concurrent strength and endurance training versus strength training. European journal of applied physiology. 2003; 89(1):42–52. Epub 2003/03/11. <u>https://doi.org/10.1007/s00421-002-0751-9</u> PMID: 12627304.
- Hennessy LC, Watson AW. The interference effects of training for strength and endurance simultaneously. Journal of strength and conditioning research / National Strength & Conditioning Association. 1994; 8(1):12–9.
- Cross R, Siegler J, Marshall P, Lovell R. Scheduling of training and recovery during the in-season weekly micro-cycle: Insights from team sport practitioners. European journal of sport science. 2019:1– 10. https://doi.org/10.1080/17461391.2019.1595740 PMID: 30922202
- Enright K, Morton J, Iga J, Drust B. The effect of concurrent training organisation in youth elite soccer players. European journal of applied physiology. 2015; 115(11):2367–81. <u>https://doi.org/10.1007/</u> s00421-015-3218-5 PMID: 26188880
- Enright K, Morton J, Iga J, Drust B. Implementing concurrent-training and nutritional strategies in professional football: a complex challenge for coaches and practitioners. Science & Medicine in Football. 2017; 1(1):65–73. https://doi.org/10.1080/24733938.2016.1263394
- Robineau J, Babault N, Piscione J, Lacome M, Bigard AX. Specific training effects of concurrent aerobic and strength exercises depend on recovery duration. Journal of strength and conditioning research / National Strength & Conditioning Association. 2016; 30(3):672–83. Epub 2014/12/30. https://doi.org/ 10.1519/jsc.0000000000000798 PMID: 25546450.
- Baar K. Using molecular biology to maximize concurrent training. Sports medicine (Auckland, NZ). 2014; 44 Suppl 2:S117–25. Epub 2014/10/31. <u>https://doi.org/10.1007/s40279-014-0252-0</u> PMID: 25355186.
- Girard J, Feng B, Chapman C. The effects of high-intensity interval training on athletic performance measures: a systematic review. Physical Therapy Reviews. 2018; 23(2):151–60. <u>https://doi.org/10. 1080/10833196.2018.1462588</u>
- Chavda S, Bromley T, Jarvis P, Williams S, Bishop C, Turner AN, et al. Force-time characteristics of the countermovement jump: analyzing the curve in excel. Strength Cond J. 2018; 40(2):67–77. <u>https://</u> doi.org/10.1519/SSC.00000000000353
- Baechle TR, Earle RW. Essentials of Strength Training and Conditioning. Baechle TR, Earle RW, editors. Champaign, IL: Human Kinetics; 2008.
- Zourdos MC, Klemp A, Dolan C, Quiles JM, Schau KA, Jo E, et al. Novel resistance training-specific rating of perceived exertion scale measuring repetitions in reserve. Journal of strength and conditioning research / National Strength & Conditioning Association. 2016; 30(1):267–75. Epub 2015/06/08. https://doi.org/10.1519/jsc.00000000001049 PMID: 26049792.
- 49. Jamnick NA, Botella J, Pyne DB, Bishop DJ. Manipulating graded exercise test variables affects the validity of the lactate threshold and VO2peak. PloS one. 2018; 13(7):e0199794. <u>https://doi.org/10.1371/journal.pone.0199794</u> PMID: 30059543
- Newell J, Higgins D, Madden N, Cruickshank J, Einbeck J, McMillan K, et al. Software for calculating blood lactate endurance markers. Journal of sports sciences. 2007; 25(12):1403–9. Epub 2007/09/06. https://doi.org/10.1080/02640410601128922 PMID: 17786693.
- Borg G. Perceived exertion as an indicator of somatic stress. Scandinavian journal of rehabilitation medicine. 1970; 2(2):92–8. Epub 1970/01/01. PMID: 5523831.
- Nana A, Slater GJ, Hopkins WG, Burke LM. Effects of daily activities on dual-energy X-ray absorptiometry measurements of body composition in active people. Medicine and science in sports and exercise. 2012; 44(1):180–9. Epub 2011/12/20. <u>https://doi.org/10.1249/MSS.0b013e318228b60e</u> PMID: 22179140.
- Nana A, Slater GJ, Hopkins WG, Burke LM. Effects of exercise sessions on DXA measurements of body composition in active people. Medicine and science in sports and exercise. 2013; 45(1):178–85. Epub 2012/08/17. https://doi.org/10.1249/MSS.0b013e31826c9cfd PMID: 22895377.
- Krueger D, Siglinsky E, Buehring B, Binkley N. Total Body Less Head Measurement Is Most Appropriate for Lean Mass Assessment in Adults. Journal of clinical densitometry: the official journal of the International Society for Clinical Densitometry. 2017; 20(1):128–9. Epub 2016/10/25. <u>https://doi.org/ 10.1016/j.jocd.2016.08.068</u> PMID: 27773537.
- McLean BD, Coutts AJ, Kelly V, McGuigan MR, Cormack SJ. Neuromuscular, endocrine, and perceptual fatigue responses during different length between-match microcycles in professional rugby league players. International journal of sports physiology and performance. 2010; 5(3):367–83. Epub 2010/09/24. https://doi.org/10.1123/ijspp.5.3.367 PMID: 20861526.

- Foster C, Florhaug JA, Franklin J, Gottschall L, Hrovatin LA, Parker S, et al. A new approach to monitoring exercise training. Journal of strength and conditioning research / National Strength & Conditioning Association. 2001; 15(1):109–15. Epub 2001/11/16. PMID: 11708692.
- Haddad M, Stylianides G, Djaoui L, Dellal A, Chamari K. Session-RPE method for training load monitoring: validity, ecological usefulness, and influencing factors. Frontiers in neuroscience. 2017; 11:612. Epub 2017/11/23. https://doi.org/10.3389/fnins.2017.00612 PMID: 29163016.
- Morton RW, McGlory C, Phillips SM. Nutritional interventions to augment resistance training-induced skeletal muscle hypertrophy. Frontiers in physiology. 2015; 6(245):1–9. Epub 2015/09/22. <a href="https://doi.org/10.3389/fphys.2015.00245">https://doi.org/10.3389/fphys.2015.00245</a> PMID: 26388782.
- Hopkins WG, Marshall SW, Batterham AM, Hanin J. Progressive statistics for studies in sports medicine and exercise science. Medicine and science in sports and exercise. 2009; 41(1):3–13. Epub 2008/12/19. https://doi.org/10.1249/MSS.0b013e31818cb278 PMID: 19092709.
- Lakens D, Scheel AM, Isager PM. Equivalence Testing for Psychological Research: A Tutorial. Advances in Methods and Practices in Psychological Science. 2018; 1(2):259–69. https://doi.org/10. 1177/2515245918770963
- Hopkins WG. A spreadsheet for bayesian posterior compatibility intervals and magnitude-based decisions. Sportscience. 2019; 23:5–7.
- Hopkins WG, Batterham AM. The vindication of magnitude-based inference. Sportscience. 2018; 22:19–29.
- Chtara M, Chaouachi A, Levin GT, Chaouachi M, Chamari K, Amri M, et al. Effect of concurrent endurance and circuit resistance training sequence on muscular strength and power development. Journal of strength and conditioning research / National Strength & Conditioning Association. 2008; 22 (4):1037–45. Epub 2008/06/12. https://doi.org/10.1519/JSC.0b013e31816a4419 PMID: 18545210.
- Ronnestad BR, Hansen EA, Raastad T. High volume of endurance training impairs adaptations to 12 weeks of strength training in well-trained endurance athletes. European journal of applied physiology. 2012; 112(4):1457–66. Epub 2011/08/13. https://doi.org/10.1007/s00421-011-2112-z PMID: 21833484.
- Kraemer WJ, Patton JF, Gordon SE, Harman EA, Deschenes MR, Reynolds K, et al. Compatibility of high-intensity strength and endurance training on hormonal and skeletal muscle adaptations. Journal of applied physiology. 1995; 78(3):976–89. Epub 1995/03/01. <u>https://doi.org/10.1152/jappl.1995.78.3</u>. 976 PMID: 7775344.
- Leveritt M, Abernethy PJ. Acute Effects of High-Intensity Endurance Exercise on Subsequent Resistance Activity. Journal of strength and conditioning research / National Strength & Conditioning Association. 1999; 13(1):47–51. https://doi.org/10.1519/00124278-199902000-00009
- 67. Donges CE, Duffield R, Guelfi KJ, Smith GC, Adams DR, Edge JA. Comparative effects of singlemode vs. duration-matched concurrent exercise training on body composition, low-grade inflammation, and glucose regulation in sedentary, overweight, middle-aged men. Applied physiology, nutrition, and metabolism = Physiologie appliquee, nutrition et metabolisme. 2013; 38(7):779–88. Epub 2013/ 08/29. https://doi.org/10.1139/apnm-2012-0443 PMID: 23980737.
- Sale DG, MacDougall JD, Jacobs I, Garner S. Interaction between concurrent strength and endurance training. Journal of applied physiology. 1990; 68(1):260–70. Epub 1990/01/01. https://doi.org/10.1152/ jappl.1990.68.1.260 PMID: 2312468.
- Balabinis CP, Psarakis CH, Moukas M, Vassiliou MP, Behrakis PK. Early phase changes by concurrent endurance and strength training. Journal of strength and conditioning research / National Strength & Conditioning Association. 2003; 17(2):393–401. Epub 2003/05/14. PMID: 12741884.
- de Souza EO, Tricoli V, Roschel H, Brum PC, Bacurau AV, Ferreira JC, et al. Molecular adaptations to concurrent training. International journal of sports medicine. 2013; 34(3):207–13. https://doi.org/10. 1055/s-0032-1312627 PMID: 23044732.
- Volpe SL, Walberg-Rankin J, Rodman KW, Sebolt DR. The effect of endurance running on training adaptations in women participating in a weight lifting program. Journal of strength and conditioning research / National Strength & Conditioning Association. 1993; 7(2):101–7.
- 72. Tsitkanou S, Spengos K, Stasinaki AN, Zaras N, Bogdanis G, Papadimas G, et al. Effects of highintensity interval cycling performed after resistance training on muscle strength and hypertrophy. Scandinavian journal of medicine & science in sports. 2017; 27(11):1317–27. Epub 2016/09/24. https://doi.org/10.1111/sms.12751 PMID: 27659479.
- Mikkola J, Rusko H, Izquierdo M, Gorostiaga EM, Hakkinen K. Neuromuscular and cardiovascular adaptations during concurrent strength and endurance training in untrained men. International journal of sports medicine. 2012; 33(9):702–10. Epub 2012/06/19. https://doi.org/10.1055/s-0031-1295475 PMID: 22706947.

- 74. Gravelle BL, Blessing DL. Physiological adaptation in women concurrently training for strength and endurance. Journal of strength and conditioning research / National Strength & Conditioning Association. 2000; 14(1):5–13. https://doi.org/10.1519/00124278-200002000-00002
- 75. Karavirta L, Hakkinen A, Sillanpaa E, Garcia-Lopez D, Kauhanen A, Haapasaari A, et al. Effects of combined endurance and strength training on muscle strength, power and hypertrophy in 40-67-year-old men. Scandinavian journal of medicine & science in sports. 2011; 21(3):402–11. Epub 2009/12/25. https://doi.org/10.1111/j.1600-0838.2009.01059.x PMID: 20030775.
- **76.** Hickson RC. Interference of strength development by simultaneously training for strength and endurance. European journal of applied physiology and occupational physiology. 1980; 45(2–3):255–63. Epub 1980/01/01. https://doi.org/10.1007/BF00421333 PMID: 7193134.
- 77. Izquierdo M, Hakkinen K, Ibanez J, Kraemer WJ, Gorostiaga EM. Effects of combined resistance and cardiovascular training on strength, power, muscle cross-sectional area, and endurance markers in middle-aged men. European journal of applied physiology. 2005; 94(1–2):70–5. Epub 2004/12/24. https://doi.org/10.1007/s00421-004-1280-5 PMID: 15616847.
- Yanci J, Iturri J, Castillo D, Pardeiro M, Nakamura FY. Influence of warm-up duration on perceived exertion and subsequent physical performance of soccer players. Biol Sport. 2019; 36(2):125–31. Epub 2019/06/22. https://doi.org/10.5114/biolsport.2019.81114 PMID: 31223189.
- 79. Sabag A, Najafi A, Michael S, Esgin T, Halaki M, Hackett D. The compatibility of concurrent high intensity interval training and resistance training for muscular strength and hypertrophy: a systematic review and meta-analysis. Journal of sports sciences. 2018; 36(21):2472–83. Epub 2018/04/17. <u>https://doi.org/10.1080/02640414.2018.1464636 PMID: 29658408</u>.
- Duchateau J, Semmler JG, Enoka RM. Training adaptations in the behavior of human motor units. Journal of applied physiology. 2006; 101(6):1766–75. Epub 2006/06/24. <u>https://doi.org/10.1152/japplphysiol.00543.2006 PMID: 16794023</u>.
- Gergley JC. Comparison of two lower-body modes of endurance training on lower-body strength development while concurrently training. Journal of strength and conditioning research / National Strength & Conditioning Association. 2009; 23(3):979–87. Epub 2009/04/24. <u>https://doi.org/10.1519/ JSC.0b013e3181a0629d</u> PMID: 19387377.
- Morton RW, Murphy KT, McKellar SR, Schoenfeld BJ, Henselmans M, Helms E, et al. A systematic review, meta-analysis and meta-regression of the effect of protein supplementation on resistance training-induced gains in muscle mass and strength in healthy adults. British journal of sports medicine. 2018; 52(6):376–84. Epub 2017/07/13. <u>https://doi.org/10.1136/bjsports-2017-097608</u> PMID: 28698222.
- **83.** Ghahramanloo E, Midgley AW, Bentley DJ. The effect of concurrent training on blood lipid profile and anthropometrical characteristics of previously untrained men. Journal of physical activity & health. 2009; 6(6):760–6. Epub 2010/01/28. https://doi.org/10.1123/jpah.6.6.760 PMID: 20101919
- Drummond MJ, Vehrs PR, Schaalje GB, Parcell AC. Aerobic and resistance exercise sequence affects excess postexercise oxygen consumption. Journal of strength and conditioning research / National Strength & Conditioning Association. 2005; 19(2):332–7. Epub 2005/05/21. PMID: 15903371.
- 85. Taipale RS, Mikkola J, Nummela AT, Sorvisto J, Nyman K, Kyrolainen H, et al. Combined strength and endurance session order: differences in force production and oxygen uptake. International journal of sports physiology and performance. 2015; 10(4):418–25. Epub 2014/10/14. <u>https://doi.org/10.1123/ ijspp.2014-0316 PMID: 25310023.</u>
- Goto K, Ishii N, Sugihara S, Yoshioka T, Takamatsu K. Effects of resistance exercise on lipolysis during subsequent submaximal exercise. Medicine and science in sports and exercise. 2007; 39(2):308– 15. Epub 2007/02/06. https://doi.org/10.1249/01.mss.0000246992.33482.cb PMID: 17277595.
- Kang J, Rashti SL, Tranchina CP, Ratamess NA, Faigenbaum AD, Hoffman JR. Effect of preceding resistance exercise on metabolism during subsequent aerobic session. European journal of applied physiology. 2009; 107(1):43–50. Epub 2009/06/09. <u>https://doi.org/10.1007/s00421-009-1100-z</u> PMID: 19504118.
- Ferrari R, Alberton C, Pinto S, Cadore E, Pinto R, Kruel LF. Oxygen consumption during concurrent training: influence of intra-session exercise sequence and aerobic exercise modality. Biol Sport. 2018; 35(3):247–52. Epub 08/27. https://doi.org/10.5114/biolsport.2018.74637 PMID: 30449942.
- Vilacxa Alves J, Saavedra F, Simao R, Novaes J, Rhea MR, Green D, et al. Does aerobic and strength exercise sequence in the same session affect the oxygen uptake during and postexercise? Journal of strength and conditioning research / National Strength & Conditioning Association. 2012; 26(7):1872– 8. Epub 2011/10/12. https://doi.org/10.1519/JSC.0b013e318238e852 PMID: 21986689
- 90. Oliveira NL, Oliveira J. Excess postexercise oxygen consumption is unaffected by the resistance and aerobic exercise order in an exercise session. Journal of strength and conditioning research / National

Strength & Conditioning Association. 2011; 25(10):2843–50. Epub 2011/09/01. https://doi.org/10. 1519/JSC.0b013e318207ef4b PMID: 21878824.

- Bartlett JD, Hatfield M, Parker BB, Roberts LA, Minahan C, Morton JP, et al. DXA-derived estimates of energy balance and its relationship with changes in body composition across a season in team sport athletes. European journal of sport science. 2019:1–9. Epub 2019/09/19. <u>https://doi.org/10.1080/</u> 17461391.2019.1669718 PMID: 31526240.
- 92. de Jonge L, DeLany JP, Nguyen T, Howard J, Hadley EC, Redman LM, et al. Validation study of energy expenditure and intake during calorie restriction using doubly labeled water and changes in body composition. The American journal of clinical nutrition. 2007; 85(1):73–9. Epub 2007/01/09. https://doi.org/10.1093/ajcn/85.1.73 PMID: 17209180.
- Dulloo AG, Jacquet J. The control of partitioning between protein and fat during human starvation: its internal determinants and biological significance. The British journal of nutrition. 1999; 82(5):339–56. Epub 2000/02/16. https://doi.org/10.1017/s0007114599001580 PMID: 10673906.
- Doma K, Deakin GB, Bentley DJ. Implications of Impaired Endurance Performance following Single Bouts of Resistance Training: An Alternate Concurrent Training Perspective. Sports medicine (Auckland, NZ). 2017; 47(11):2187–200. Epub 2017/07/14. <u>https://doi.org/10.1007/s40279-017-0758-3</u> PMID: 28702901.
- Doma K, Deakin GB, Schumann M, Bentley DJ. Training Considerations for Optimising Endurance Development: An Alternate Concurrent Training Perspective. Sports medicine (Auckland, NZ). 2019; 49(5):669–82. Epub 2019/03/09. https://doi.org/10.1007/s40279-019-01072-2 PMID: 30847824.
- Dudley GA, Djamil R. Incompatibility of endurance- and strength-training modes of exercise. Journal of applied physiology. 1985; 59(5):1446–51. Epub 1985/11/01. https://doi.org/10.1152/jappl.1985.59.5. 1446 PMID: 4066574.
- Bishop DJ, Bartlett J, Fyfe J, Lee M. Methodological Considerations for Concurrent Training. In: Schumann M, Rønnestad BR, editors. Concurrent Aerobic and Strength Training. Cham: Springer International Publishing; 2019. p. 183–96.
- Jones TW, Howatson G, Russell M, French DN. Performance and neuromuscular adaptations following differing ratios of concurrent strength and endurance training. Journal of strength and conditioning research / National Strength & Conditioning Association. 2013; 27(12):3342–51. https://doi.org/10. 1519/JSC.0b013e3181b2cf39 PMID: 24270456
- 99. Coffey VG, Shield A, Canny BJ, Carey KA, Cameron-Smith D, Hawley JA. Interaction of contractile activity and training history on mRNA abundance in skeletal muscle from trained athletes. American journal of physiology Endocrinology and metabolism. 2006; 290(5):E849–55. Epub 2005/12/13. https://doi.org/10.1152/ajpendo.00299.2005 PMID: 16338907.
- 100. Coffey VG, Zhong Z, Shield A, Canny BJ, Chibalin AV, Zierath JR, et al. Early signaling responses to divergent exercise stimuli in skeletal muscle from well-trained humans. FASEB journal: official publication of the Federation of American Societies for Experimental Biology. 2006; 20(1):190–2. Epub 2005/ 11/04. https://doi.org/10.1096/fj.05-4809fje PMID: 16267123.
- 101. Vissing K, McGee SL, Farup J, Kjølhede T, Vendelbo MH, Jessen N. Differentiated mTOR but not AMPK signaling after strength vs endurance exercise in training-accustomed individuals. Scandinavian journal of medicine & science in sports. 2013; 23(3):355–66. https://doi.org/10.1111/j.1600-0838. 2011.01395.x PMID: 23802289
- 102. Wilkinson SB, Phillips SM, Atherton PJ, Patel R, Yarasheski KE, Tarnopolsky MA, et al. Differential effects of resistance and endurance exercise in the fed state on signalling molecule phosphorylation and protein synthesis in human muscle. J Physiol. 2008; 586(Pt 15):3701–17. Epub 2008/06/17. https://doi.org/10.1113/jphysiol.2008.153916 PMID: 18556367.
- Coffey VG, Hawley JA. Concurrent exercise training: do opposites distract? J Physiol. 2016. Epub 2016/08/11. https://doi.org/10.1113/jp272270 PMID: 27506998.
- 104. Hopkins WG. Individual responses made easy. Journal of applied physiology. 2015; 118(12):1444–6. Epub 2015/02/14. https://doi.org/10.1152/japplphysiol.00098.2015 PMID: 25678695.